

Investor Relations Presentation

Q3 2023





TABLE OF CONTENTS

Macroeconomic Overview	04
About CIB	11
Strategy	19
Business	2 3
Risk Management	29
CIB Stock	26
ESG	32
Financial Performance	41



By attending the meeting where this presentation deck is being presented and/or distributed or by reading through its slides, you agree with the following limitations:

- The information in this presentation may contain future projections and forward-looking statements that reflect the bank's current views with respect to future events and financial performance. These views are based on current assumptions which are subject to various risks and thus, may change over time
- No assurance can be given that projections will be achieved, future events will occur, or that the Bank's assumptions are correct. Actual results may differ materially from those projected
- This document is provided for informational purposes only. It is not an offer to buy or sell CIB shares. Readers should take into account factors of uncertainty and risk when basing their investment decisions on information provided in this document
- Past performance cannot be relied on as a guide to future performance
- CIB relies on information obtained from sources believed to be reliable, but does not guarantee its accuracy or completeness







MACROECONOMIC OVERVIEW



Country Profile

Name	Arab Republic of Egypt
Capital	Cairo
Currency	Egyptian Pound (EGP)
Total area	c.1,002,000 sqm.km
Inhibited area	7.88% of total area
Governorates	29

Demographics

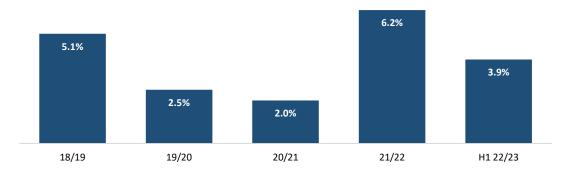
Population	105.6 mn∗
Median age	24.1**
Participation rate (Labor force / population)	43%***
Unemployment rate	7.2%***
Most populous country in the Middle East	
3 rd most populous in Africa	
Production age totals to c.50% of total population	
Over 85% of the population is below 55 years	



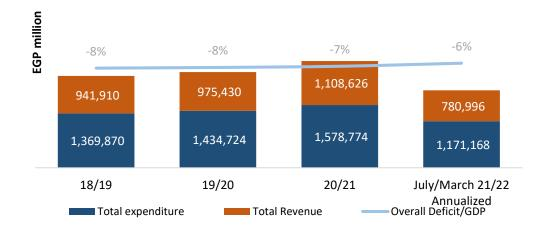




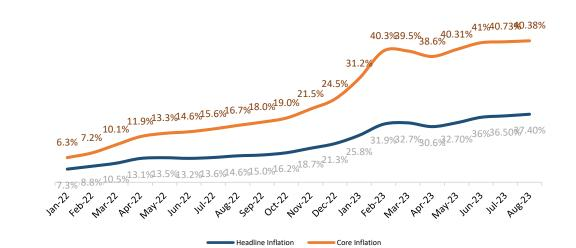
Real GDP Growth (%)



Fiscal Budget



Inflation (%)



Manageable Debt

- Set International Reserve: USD35.1bn (Oct. 2023)
- Current A/C balance: \$-4.7bn*
- LT external debt: \$136.58bn*
- ST external debt: \$28.15bn*

Growth Opportunities

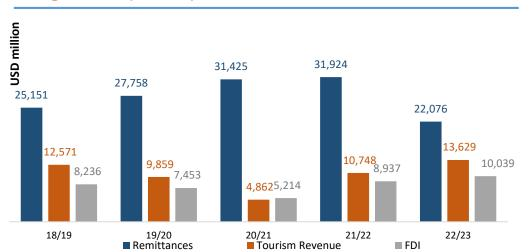
Total GDP: EGP 3,962,276mn**

Consumption**

- Private consumption/GDP: 85%
- **Public consumption/GDP:** 6.6%

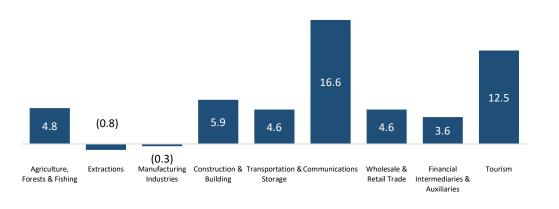


SUSTAINABLE FCY RESOURCES

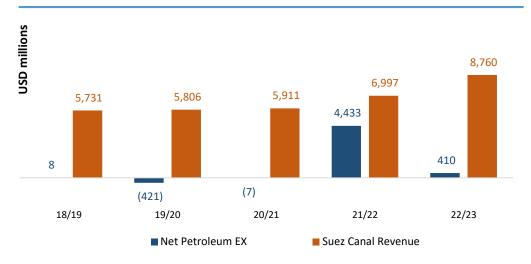


Foreign Inflows (USD mn)

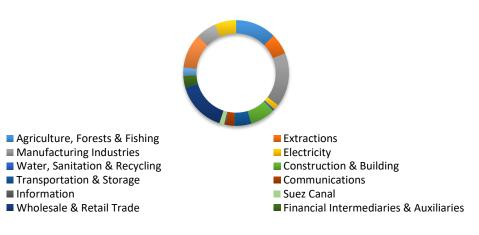
Key Sector Growth Rates



Petroleum and Suez Canal Proceeds (USD mn)

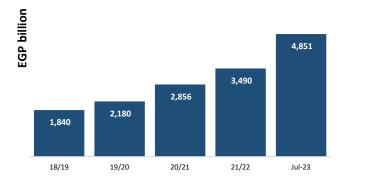


Diversified Economy**

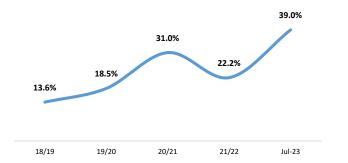




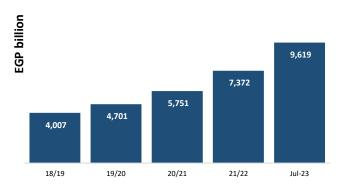
Total loans (EGP bn)



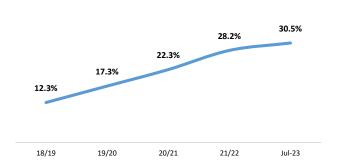
Loan growth (%)



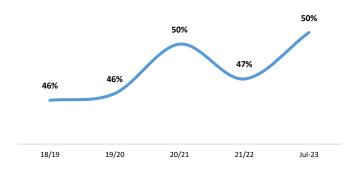




Deposit growth (%)



LDR (%)



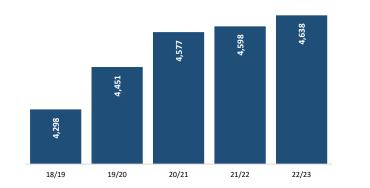
Banking Sector Ratios

- Total # of banks: 36
- Total bank lending facilities/GDP: 78.84%
- Corporate loans/GDP: 65.04%
- Household debt/GDP: 13.8%
- Loans/Deposits: 50.43%





Total # of branches

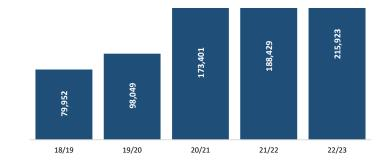


Total # of ATMs

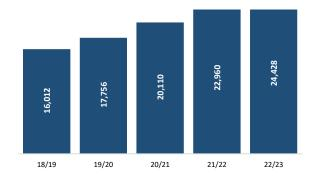
12,656

18/19

Total # of POS



Total # of Debit Cards ('000)*



Total # of Credit Cards ('000)*

22,708

22/23

21,459

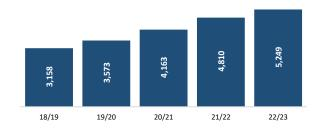
21/22

16,962

20/21

14,152

19/20







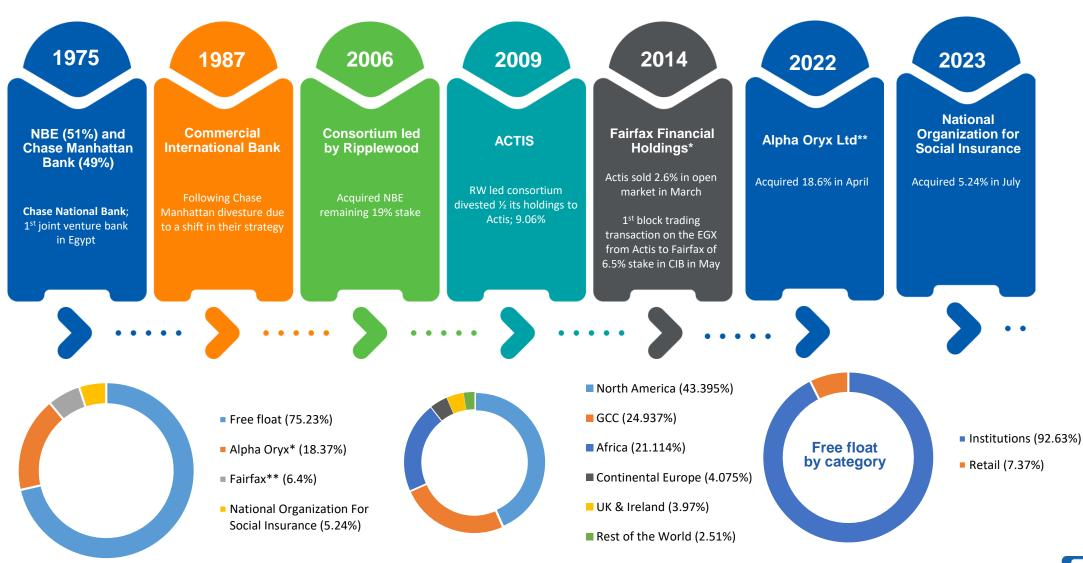
Geographical Location	 Located in the northeastern corner of Africa, Egypt's strategic location has always made it a hub for trade routes between Africa, Europe, and Asia, given its proximity to many European markets, being a gateway to Africa, and a regional hub for the Middle East The Suez Canal -connecting the Mediterranean Sea to the Red Sea is one of the most important waterways in the world, and one of the 	Financial Inclusion	# #	The introduction of "Meeza" prepaid card for governmental and local payments CBE's SME initiative requiring banks to raise the share of loans directed to micro, small, and medium enterprises (SMEs) to 25% of their total loan portfolio
Location	 world's most heavily used shipping lanes. It is the shortest maritime route to Asia from Europe Cairo-Cape Town Road (10,288km) starting from Egypt, passing through Sudan, Ethiopia, Kenya, Tanzania, Zambia, Zimbabwe, and Gabon to end in South Africa, to be completed by 2024 		B	An expanded social protection program "Takaful &
Mega	 Establishing Benban Solar Park, one of the largest plants in the world for producing solar energy Dabaa Nuclear Power Plant Middle East's largest private medical city Monorail's project connecting the New Administrative Capital with 	Social Protection	•	Karama" relying on conditional cash transfers since 2015 A national strategy for women's empowerment at all levels, political, economic, social, and protection within the framework of the 2030 Sustainable Development Goals
Projects	 major towns in the country Black Sand plant complex in El-Burullus city, Kafr El-Sheikh governorate on an area of 80 acres in Kafr El-Sheikh, with investments exceeding EGP 1 billion 			Egypt's sustainable energy strategy aims to achieve the goal of producing 42% of installed electric capacity using renewable energy sources by 2035
Reform Policy	 A plan to attract \$40 billion in private investment over four years, doubling the private sector's share of the economy A plan to increase the private sector's investment contribution to 65% from the current 30% by 2025 Mandatory ESG reporting requirements for companies listed on the Egyptian Exchange, and companies operating in non-bank financial activities 	Environmental Sustainability	#	Concrete steps to enter the hydrogen industry and produce it as a clean source of fuel Preserving the environment is at the top of Egypt's national priorities. In addition to taking several initiatives in different fields of environmental sustainability, Egypt is determined to play a leading role in global efforts to combat climate change, and is hosting the COP 27 climate summit in November 2022. Egypt has signed a number of partnerships with

Egypt has signed a number of partnerships with international finance institutions and development partners to implement projects worth USD 15bn under its Nexus on Water, Food and Energy (NWFE) program





CIB's SHAREHOLDERS







-	- 1	0	-	-
9		2		

- Established as Chase National Bank, the first joint venture bank in Egypt
- Becomes the first Egyptian bank to introduce an Institutional Banking Risk Rating Model

1996

 First Egyptian bank to have a Global Depository Receipt (GDR) program on the London Stock Exchange

⊇2012

 First Egyptian bank to officially establish a Sustainable Development Department

- ●1977 Became first private
 - sector bank to create a dedicated division providing 24/7 banking services to shipping clients, with a primary focus on business in the Suez Canal

1998

- First private sector bank with investment rating (after Luxor incident), rated BBB by S&P
- First bank to link its First bank to introduce database to Misr for Central Clearing, Depository and Registry (MCDR) Company
- First Egyptian bank to form a Board of Directors Audit Committee
- 2013 First Egyptian bank to upgrade its ADRs to trade
- on the OTCQX platform · First Egyptian bank to sign an agreement with Bolero International, joining the Bolero multi-bank service
- for guarantees First Egyptian bank to establish an ERM framework and roadmap
- Became first Egyptian bank to use RAROC
- First Egyptian bank to introduce an interactive multimedia platform that offers customers the option of interacting with call center agents over video calls

1989

 Selected by BSP to become its agent in Egypt

2008

· First bank to use Value at Risk (VaR) for trading and banking book for internal risk management requirements, despite there being no regulatory requirements

2015

- First Egyptian bank to successfully pass external quality assurance on its Internal Audit Department
 - Generated highest FX income in 10 years among private-sector banks in Egypt
 - First Egyptian bank to recognize conduct risk and establish a framework

- ■1991
- First Egyptian commercial bank to arrange debt swap transactions
- First bank to launch a smart card center in Egypt

2009

- First regional bank to introduce unique concierge and Mastercard emergency services
- Only Egyptian bank recognized as "Best Bank in Eqvpt" by four publications - Euromoney, Global Finance, EMEA Finance, and the Banker in the same year

2016

Launched a mobile banking application

- Became the first Egyptian bank recognized as an active member of the United Nations Environmental Program - Financial Initiative
- Received Socially Responsible Bank of the Year 2016 award from African Banker

1993

 Concluded Egypt's largest initial public offering (IPO) for a domestic bank, which was 1.5x oversubscribed, selling 1.5 million shares in a span of 10 days and generating EGP 390 million in proceeds

2010

- First Egyptian bank to establish a Global Transaction Service department
- The only bank in Egypt able to retain one of the top two positions in the primary and secondary markets for Treasury Bills and Treasury Bonds
- · First and only Egyptian bank to enforce business continuity standards CIB Foundation becomes the first in Equpt to have its annual budget institutionalized as part of its founding institution's bylaws, as CIB shareholders unanimously agree to dedicate 1% of annual net profit to the Foundation

network

1994

First bank in Egypt

to connect with the

international SWIFT

●2011

 CIB-TCM becomes pioneer in trading in almost 114 new and unconventional currencies

2017

- Became the only Egyptian bank ranked on the FTSE4Good Sustainability Index

*Awards include: Best Bank in Equpt Supporting Women Owned and Women Run Businesses by the American Chamber of Commerce in Equpt. Two awards in Achievement in Liquidity Risk and Operational Risk for Middle East & Africa by Asian Banker for 2016, Best Retail Risk Management Initiative by Asian Banker for 2016, Middle East Most Effective Recovery 2016 by BCI

** LBS: London Business School

 First Egyptian bank to sign an agreement with Misr for Central Clearing, Depository, and Registry

2014

■1987

2001

Bank (CIB)

First Egyptian bank to

Level 1 program

register its shares on the

NYSE in the form of ADR

FX cash services for five

Chase Manhattan divests

its stake in the Bank, and

the Bank changes its name

to Commercial International

- (MCDR) company to issue debit cards for investors to collect cash dividends
- Launched first cobranded credit card. Mileseverywhere, with
- national carrier EquptAir Introduced the first interactive social media. platform in the Equptian
- banking industry The first block trading transaction on the EGX took place when Actis sold its

6.5% stake in CIB to Fairfax





■2018

- First Middle Eastern company to be analyzed in a case study conducted by the Leadership Institute of the London Business School
- Established CVentures, Egypt's first corporate venture capital firm primarily focused on investing in transformational fintech startups
- Received ISO22301:2012 certification for Business Continuity Management by PECB, a global provider of training, examination, audit, and certification standards, in partnership with EGYBYTE, a leader in the MENA market for IT service management
- Ranks first on the EGX's sustainability index (S&P/EGX ESG) for the fifth year in a row since 2014



- Named Best Bank for SME Banking in Egypt and the Middle East in Euromoney's Awards for Excellence 2022
- Topped Forbes' Top 50 Listed Companies in Egypt
- Alpha Oryx Ltd., a subsidiary of ADQ, acquired 18.595% of CIB

≥2019

- Included on the 2019 Bloomberg Gender-Equality Index (GEI), becoming the first Arab and African company to be included in the index out of the 230 companies, noting that Bloomberg GEI is the world's only comprehensive investment-quality data source on gender equality
- Became the only representative from Egypt's private sector to join the Digital Economy Task Force (DETF)
- Launched CIB's Chatbot named Zaki, which uses artificial intelligence, becoming the first bank in Egypt to introduce a chatbot that supports both English and colloquial Arabic
- Became a founding signatory to the United Nations Environment Program Financial Initiative (UNEP-FI) Principles for Responsible Banking
- Recognized by Forbes among the top 500 employers globally, coming in 90th place within the top 100 companies in the world



- Acquired the remaining 49% of its Kenyan subsidiary, thus becoming a fully owned subsidiary of CIB under its new name CIB Kenya Limited
- National Organization for Social Insurance acquired 5.24% of CIB

-<mark>∍</mark>2020

- Acquired 51% of a Kenyan bank, now known as Mayfair CIB Bank Limited in Kenya, through a capital increase for a total transaction value of USD 35.35 million
- Included in the 2020 Bloomberg Gender Equality Index (GEI), becoming the only company in Egypt and one of just a handful from Africa to be included in the index, which features 325 companies representing 42 countries across 50 industries with a demonstrable commitment to the global advancement of women in the workplace
- Ranked 28th on Forbes Middle East's Top 100 Listed Companies in the Arab World, ranking highest of the four Egyptian companies on the list

-<mark>∍</mark>2021

- Issued green bond worth USD 100 million, making it the first bank to issue green bonds in the private sector
- Ranked 24th on Forbes Middle East's Top 100 Listed Companies in the Arab World
- Became a founding member of the Net-Zero Banking Alliance



*Awards include: Best Bank in Egypt Supporting Women Owned and Women Run Businesses by the American Chamber of Commerce in Egypt, Two awards in Achievement in Liquidity Risk and Operational Risk for Middle East & Africa by Asian Banker for 2016, Best Retail Risk Management Initiative by Asian Banker for 2016, Middle East Most Effective Recovery 2016 by BCI

** LBS: London Business School





Ownership: 100%

CIB Kenya Limited is a Kenyan banking institution serving small and medium enterprises, large corporate clients and high net worth individuals. The Bank was established in 2017 by a group of Kenyan investors, and was granted a banking license by the CBK on June 20th, 2017 and began its operations on August 1st, 2017



Ownership: 99.83%

Commercial International Finance Company (CIFC) was established in June 2022 offering mortgage and factoring facilities, with operations scheduled to start in 2Q23. CIFC is aiming to transform the complicated mortgage customer experience into a simple, fast and accessible one, through offering a streamlined process and providing flexible repayment plans. The company will offer a comprehensive mortgage finance suite introduced in phases: Ijara purchase, Ijara refinance, Murabaha, Musharaka, Portfolio Acquisition and Financing Usufruct. Additionally, the company will offer a full factoring product suite to cater for the increasing demand for alternative financial solutions. The solutions will consist of three categories: Export Factoring, Local Factoring and Import Factoring including buyer led reverse factoring programs.



Ownership: 49.95%

Damietta Shipping and Marine Services (DSMS) is а shareholding company, established in 1986 through a Public Offer. CIB acquired stake in the company during July 2018, and its stake reached 49.95% in October 2020. DSMS is a small sized company, with minimal operations in the form of marine services mainlv containers repairs, renting fuel tanks and electricity generators







Ownership: 39.34%

Established in October 1996 as a joint stock company, ACE has a long track record in the field of trading and maintenance of specialized information technology The hardware. company is well-positioned as the system integrator of choice for the government, major banks, and large institutions. ACE sources its original hardware from recognized products companies in the field, such as Sedco, Fujitsu, HP, and Cisco

T.C.A

Ownership: 37%

TCA Properties is an SPV under Moustafa Group Talaat established through its subsidiary Alexandria Company for Real Estate Investment "AREI" and its parent company TMG for Real Estate Touristic Investment. The SPV will be specialized in real commercial business estate activities including the acquisition, leasing and selling of commercial real estate units, buildings and/or spaces, and will be managed by Alexandria Company for Projects Management





Total Branches and Units: 210

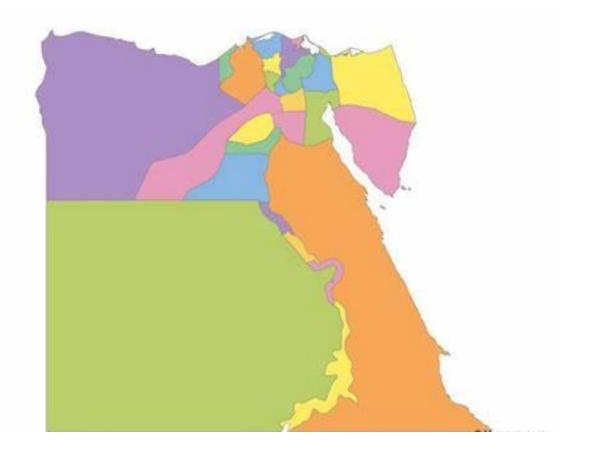
Greater Cairo:125

Alexandria Region: 31

Suez Canal Region: 22


Delta Region: 17

Upper Egypt Region: 15









erreisieferantes

AFRICAN BANKING AWARDS 2017

https://www.cibeg.com/English/AboutCIB/Pages/Awards.aspx

UROMONE

GIOBAL

2017

Banker

AWARDS 2014

ROTOC







TODAY

TOMORROW

Financial Performance	 Quality loan growth, with focus on increasing product penetration and SoW Deposit growth, particularly from households clients Transactional banking services 	⊕ ⊕ ⊕	Upscaling CIB Kenya's operations to cement the bank's position as trade finance hub for Egypt & Africa Focus on SMEs & underpenetrated retail banking segments with more efforts exerted to promote financial inclusion Diversifying our lending portfolio towards sectors of the future
Customer Centricity	 Adopting a customer-relationship model Offering bundled financial solutions and value-added services Undertaking several service quality initiatives to improve customer satisfaction 	⊕ ⊕ ⊕	Deepen understanding of customer behavior through data analytics Adding granularity to customer segments for a behavioral and lifestyle approach Development of need-based bundled value propositions Serving Non-Resident Egyptians with focus on the GCC region
Operational Efficiency	 Centralization of operations Automation and process re-engineering Digital Adoption 	₽ ₽	Focus on operational efficiency, optimization, automation and productivity gains Digitalizing the banking and branch experience and work towards relying on Robotics Process Automation (RPA) and operations centralization to increase efficiency and reduce the cost to serve Enforcing advanced business continuity, and security management best practices including cyber security
Responsible Banking	 Focus on learning and development Reduction in our ecological footprint Adoption of corporate governance best practices and solid CSR strategy 	⊕ ⊕ ⊕	Implementing a social and environmental management system Continue to advocate Responsible Banking through driving financial inclusion and literacy, women and youth empowerment and equality Become Egypt's number 1 "Green Bank" Development in human capital and alignment to accommodate with the digital transformation





102.4m

No. of transactions ▲ 44% y-o-y

Digital Banking Channels:

EGP 1.6tn Value of transactions

▲ 93% y-o-y

EGP 4.7bn

Cost Synergy ▲ 39% y-o-y

Global Transaction Banking Products:

Channel	Transactions	Growth Vs YTD Sep 2022	Subscribers	Growth Vs YTD Sep 2022	Product	Transactions	Growth Vs YTD Sep 2022	Subscribers	Growth Vs YTD Sep 2022
АТМ	58m	▲ 7%	-	-	Cash Management	6.6m	▲ 31%	56k	▲ 43%
Mobile Banking	9.8m	▲ 20%	1.4m	▲ 17%	Global Transactions Services	1.2m	▲ 150%	34k	▲ 4%
Internet Banking	1.4m	V -13%	1.4111		Trade Finance Management	20.3k	1 6%	9.4k	▲ 4%
IVR	5m**	v -13%	1.3m	▲ 23%	Corporate Payment Services	172k	▲ 52%	4.8k	▲ 29%



*YTD Sep. 2023 ** Number of inquiries

CIB PRESENCE IN AFRICA

CIB aims to position itself as a trade finance hub for Egypt and East Africa, focusing on both corporate and SMEs, especially after the establishment of our representative office in Ethiopia and the acquisition of a 51% stake in a local Kenyan bank, which was renamed Mayfair CIB Bank Limited.



<u>CIB Kenya Ltd.</u>: CIB acquired 51% of Mayfair Bank in Kenya in April 2020, renaming it to Mayfair-CIB Bank back then, before acquiring the remaining 49% in January 2023 and rebranding it to what is currently known as CIB Kenya Limited. CIB's mandate to explore and assess opportunities in Africa, building a bridge for Egyptian customers to benefit from regional integration efforts across the continent and benefiting from the prospects available from being Common Market for Eastern and Southern Africa (COMESA) members and the recent African Continental Free Trade Agreement (ACFTA)



Ethiopia Representative Office: During April 2019, CIB established its commercial representative office in Addis Ababa, Ethiopia with the aim to strengthen the relationships with Ethiopian banks, promote Egyptian exports and gain market insights. This office represents the CIB's first step to operate in one of the most attractive markets in the region



<u>Smart Africa</u>: CIB is proud to have joined the esteemed Smart Africa network, joining forces and actively working hand-in-hand with the continent's leading organizations on financial inclusion and digital transformation. The Smart Africa Alliance is a Public-Private platform launched in 2013, the Alliance is made up of all African countries adhering to the Smart Africa Manifesto and dozens of private sector and academia members. During the Transform Africa Summit in Rwanda, CIB signed an MOU to collaborate on ICT literacy, eServices innovation and awareness and digital entrepreneurship advancement







	Institutional Banking	Retail Banking		
Profile	Market leaderPrime contributor to profitability	 The take-off for a world class retail banking franchise 		
Focus	 Large and medium-size corporates (MNCs, institutions and banks) Project finance and syndicated loans Treasury and capital Markets Services Transactional banking services 	 Consumer Banking (with special focus on Wealth and Plus) Business Banking (SMEs) 		
Contribution to loans	74%	26%		
Contribution to deposits	33%	67%		
# of customers	8,073	2,088,862		



LINES OF BUSINESS - BUSINESS BANKING

Serves SMEs through a comprehensive range of financial solutions covering all SMEs sectors across Egypt through over 85 highly trained Relationship Managers serving medium segment & 140 Growth Bankers serving small segment

2010 2011-2018 2019-2020 2021 2022 2023
 Pilot launch Pirmal launch with lability-led strauge Pipot launch Pipo



* According to CBE Segment Definition

P



OUR STOCK IN A NUTSHELL

STOCK EXCHANGES

Listed Egyptian Exchange (EGX)

- Listed London Stock Exchange (LSE)
- **Traded** OTCQX Int'l Premier (Level 1 ADR prog.)

TICKER SHARE INFORMATION

COMI

CBKD

CIBEY

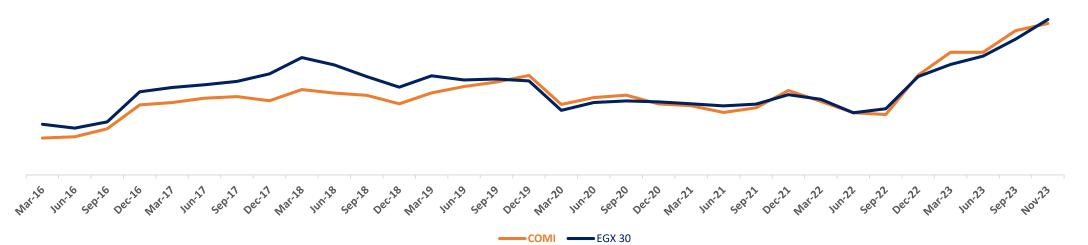
- Shares outstanding 3,019,501,000
 - Par value EGP 10.00
 - GDR convertibility 1:1

52 WEEKS PERFORMANCE

- High EGP 63.2
- Low EGP 31.82

	2014	2015	2016	2017	2018	2019	2020	2021	2022	YTD
Market Cap. (EGP)	44.67bn	43.69bn	84.32bn	89.86bn	86.43nn	121.96bn	87.46bn	104.4bn	123.71bn	159.8bn
Avg. Daily Volume	3.96mn	4.35mn	4.85mn	2.63mn	2.61mn	2.48mn	4.26mn	3.24mn	5.6mn	5.7mn
Avg. Daily Price (EGP)	15.7	15.19	29.14	30.85	29.55	41.39	29.51	35.12	30.47	53.12

Stock Activity: COMI vs. EGX30





Source: Bloomberg



Credit Rating	Currer	nt Rating		Previous Rating			
	LT FCY	ST FCY	Outlook	LT FCY	ST FCY	Outlook	
FitchRatings *	В	В	Negative	B+	В	Negative	
S&P Global ** Ratings	B-	В	Stable	В	В	Negative	
CAPITAL ***	В	В	Stable	B+	В	Stable	
Moody's ****	Counterparty Risk Rating	Bank Deposits	Outlook	Counterparty Risk Rating	Bank Deposits	Outlook	
	B3/NP	Caa1/NP	Stable	B2/NP1	B3/NP1	Stable	



**** According to the latest report as of October 2023

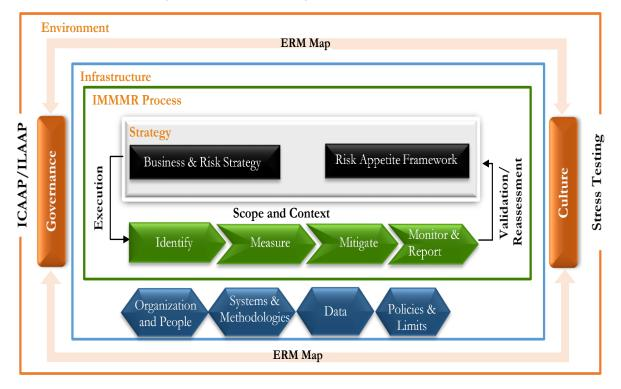


RISK MANAGEMENT



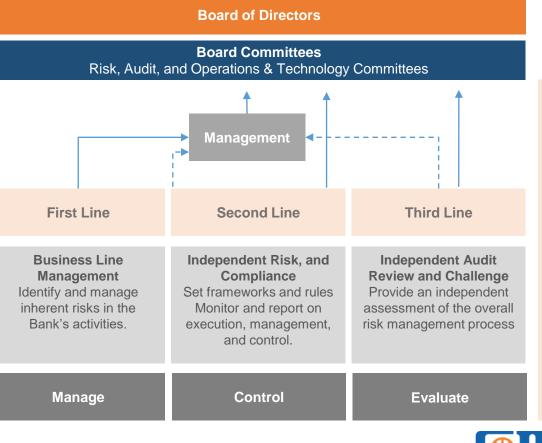
ERM Framework

Risk Group provides independent risk oversight and supports the Enterprise Risk Management (ERM) framework across the organization. The group works to identify, measure, mitigate, monitor and report (IMMMR) risks against limits and tolerance levels. The group is led by the Chief Risk Officer (CRO), whose responsibilities entail the day-to-day monitoring of the following key areas: **Financial, Non-Financial and Emerging Risks**, as well as the establishment of a holistic and integrated risk management framework.



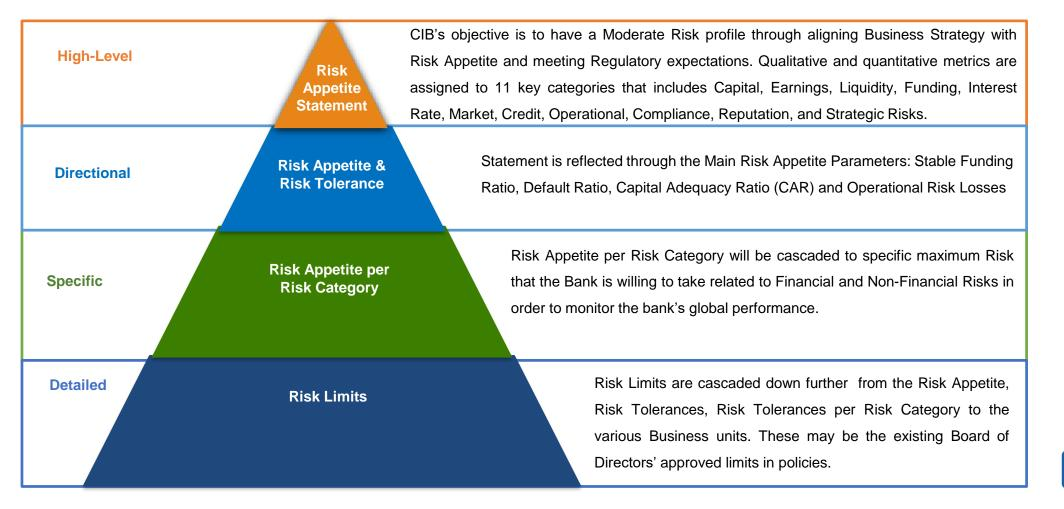
Risk Governance – Three Lines Model

The Bank has in place a robust governance framework that utilizes the Three Lines Model, with a committees' structure, whereby responsibilities of the Board of Directors', Board committees, management and different functions are defined.






Risk Appetite is an integral component of CIB's ERM framework as a governance and monitoring tool in evaluating the Bank's risks. It covers all material risks (financial and non-financial) including its policies, processes, controls, and systems through which Risk appetite is established, communicated, and monitored.





OUR SUSTAINABILITY JOURNEY







International Standards and Guidelines



Sustainability Governance



Recognition and Ratings











First Corporate Green Bond in Egypt

Green Loans for corporate customers to implement energy efficiency in their own business

Solar Loan Program for retail customers

Founding Member of the Net Zero Banking Alliance

Annual Reporting on the bank's GHG Emissions

Global environmental standards maximizing efficiency in terms of energy, and water consumption, and waste management



30% of total workforce are women

First Bank in the MENA to receive the Gender Equity Seal based on the Gender Equity Model (GEM)

Co-Chairing Egypt's Closing Gender Gap Accelerator

Women in Business Program: empowers women owned businesses through preferential lending rates and more exclusive tailored features

All branches are equipped with the necessary accessibility features, such as ramps, accessible bathrooms and teller counters, and talking ATMs.

1.5% of total annual profit is endowed to CIB Foundation, which has built strategic partnerships with healthcare providers from the governmental, private, and non governmental sectors to maximize its impact on underprivileged children throughout Egypt



A strong ESG governance structure: Sustainability Board Committee, Sustainable Finance Steering Committee, Sustainable Finance Department and a Bank-wide Sustainability Strategic Network

A diverse board of directors

The Board and its committees are governed by well defined charters that set out its responsibilities and composition requirements

Code of Corporate Governance

Code of Conduct

Whistle Blowing Policy

Anti Money Laundering Policy

Conflict of Interest Policy



CORPORATE GOVERNANCE

Commitment to Sound Corporate Governance Practices Continues to Define CIB

This commitment is supported by several mandates:

- Internal policies, risk controls, and manuals have been put in place to ensure that all business aspects are not only covered, but well-governed (including risk management, compliance, audit, remuneration, evaluation, succession planning, code of conduct, and budgeting)
- Segregation of the role of CEO and the non-executive chairperson
- Dedicated Corporate Governance team

The Board's main responsibilities include:

- Setting the Bank's overall strategy and overseeing its execution
- Establishing internal control mechanisms
- Setting the Bank's risk appetite and regularly monitoring performance indicators against approved, defined appetite
- Approving IT Group strategy and review it periodically, especially with regards to the confidentiality of the Bank's information
- Ensuring that shareholders' interests are being catered to

The Board carries on with its mandate to continuously improve the overall corporate governance framework by regularly reviewing and supervising the Bank's practices

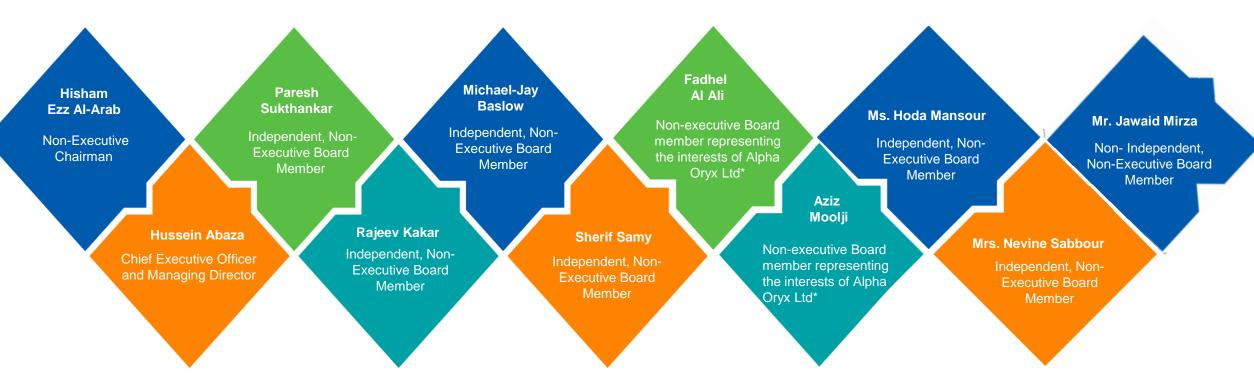




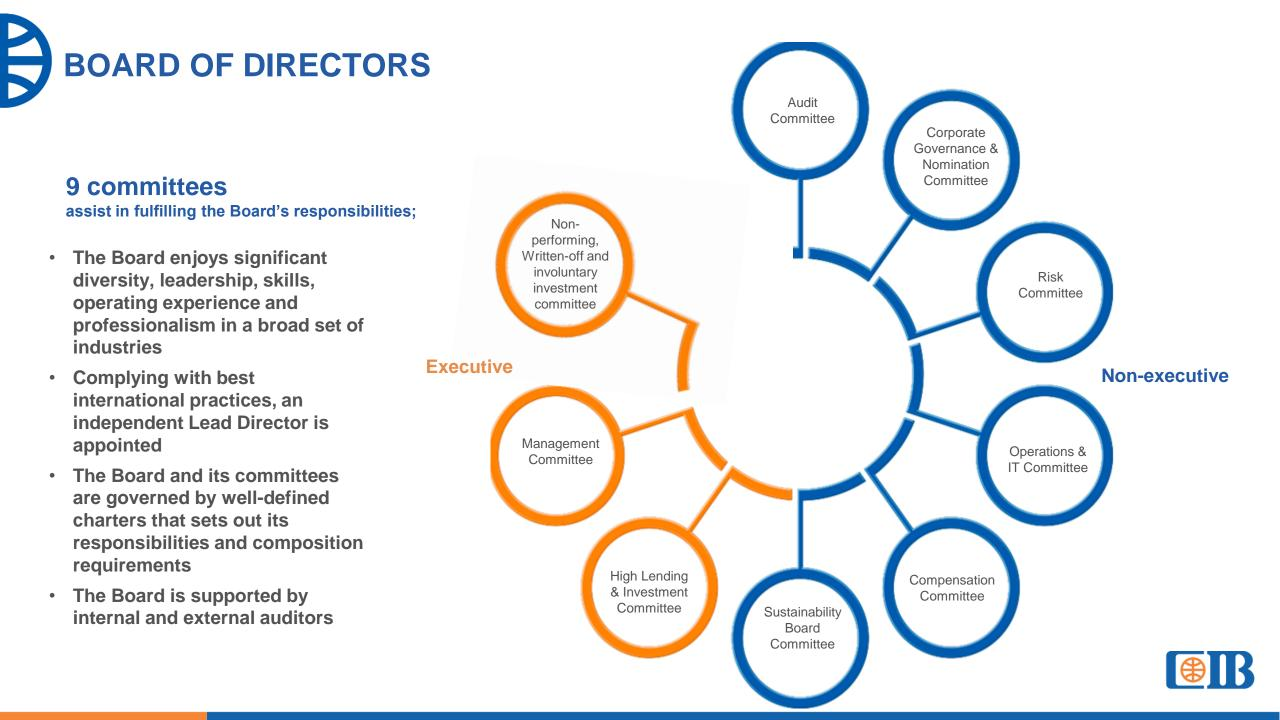
BOARD OF DIRECTORS

- The Board enjoys significant diversity, leadership, skills, operating experience and professionalism in a broad set of industries
- Complying with best international practices, an independent Lead Director is appointed
- · The Board and its committees are governed by well-defined charters that sets out its responsibilities and composition requirements
- The Board is supported by internal and external auditors

CIB's Board consists of 11 members; 10 are non-executive, 6 are independent and 2 representing the interests of Alpha Oryx Ltd*







BUSINESS CONTINUITY & RESILIENCE MANAGEMENT



Pioneer in implementing international standards and best practices; established in 2010; ahead of all major players in the market

Set a unique model within the Egyptian financial sector in Business Continuity industry; since 2014, CIB was shortlisted for 16 global and regional Business Continuity excellence awards from 3 of the most reputed organizations in the BCM industry worldwide.

Award winner of "Middle East Most Effective Recovery 2016" by Business Continuity Institute-UK (BCI) & "Business Continuity Team of the Year 2015" from Disaster Recovery Institute International-USA (DRII)

Certified ISO22301 in Business Continuity since 2018 as the first Egyptian private bank to obtain this reputable accolade and the first bank in Egypt to be certified against the latest version of the standard.

Initiatives

CIB continues to invest in further improving its business continuity and recovery capabilities to ensure it provides sustainable and uninterrupted services to our customers

- Progressive Disaster Recovery Planning
- Flexible Remote Working strategies (Work from Anywhere)
- Moving towards Resilience Management
- Critical Suppliers Management
- Automation and Performance Metrics Management



CYBER & INFORMATION SECURITY

 $\mathbf{01}$

03

Strong Security Governance & policies aligned with International Standards and Best Practices

Certified Payment Cards Industry – Data Security Standards (PCI-DSS) since 2017 And Certified ISO27001 in Information Security Management in 2020 Dedicated Information Security Compliance and Controls departments responsible for ensuring Bank maintains security posture status

Cyber Security Operations Center (SOC) for ongoing Monitoring and response for Security threats considered the first SOC operating with full in-house capabilities in the financial sector in Egypt, when launched in 2017

Commitment towards a safer operational and business environment that supports the organization and customers' benefits and well-being

Initiatives

CIB continues to invest in further improving its Cyber & Information Security capabilities to continuously protect its customers', shareholders and provide secure banking services and unique customer experience

- Round the clock 24x7 Security Operations Center (SOC)
- Focus on Data Protection
- Incident response automation and efficiency
- Continuous Investment in security infrastructure, technologies, and workforce development





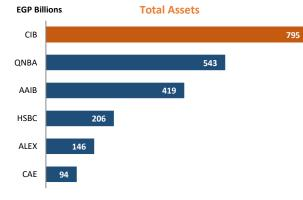
FINANCIAL PERFORMANCE



	Key Indicators	9M23	Comparison	Commentary	
Profitability	REVENUES NPAT ROAE ROAA	EGP 39.3bn EGP 22.4bn 41.2% 4.13%	EGP 23.1bn; 9M22 EGP 12.2bn; 9M22 24.4 %; 9M22 2.98 %; 9M22	70% YoY 84% YoY 69% YoY 39% YoY	
Efficiency	NIM* COST/INCOME	7.36% 15.6%	5.95%; 9M22 20.9%; 9M22	24% YoY -25% YoY	
Assets	TOTAL ASSETS NET LOANS	EGP 811.07bn EGP 223.1bn	EGP 635.8bn; 4Q22 EGP196.6bn; 4Q22	28% YtD 13% YtD	
Asset Quality	NPLs/GROSS LOANS COVERAGE RATIO**	5.04% 233%	4.59%; 9M22 216%; 9M22	10% YoY 8% YoY	•
Funding	CUSTOMER DEPOSITS LOANS TO DEPOSIT RATIO	EGP 667.7bn 38.2%	EGP 531.6bn; 4Q22 40.3%; 9M22	26% YtD -5%YoY	•
Equity & Capital	SHAREHOLDERS' EQUITY CAR	EGP 77.3bn 21.4 %	EGP 67.8bn; 4Q22 26.7% 2Q22	14% YTD -20% YoY	•

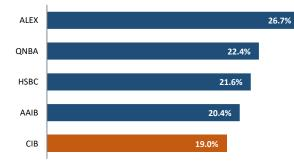


POSITION AMONG PEERS (as of June 2023)

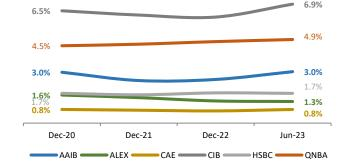


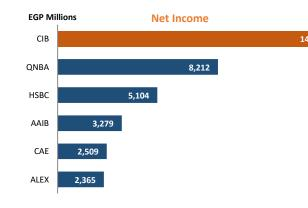
PB

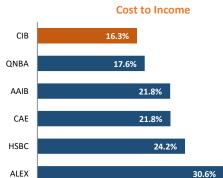
Capital Adequacy Ratio



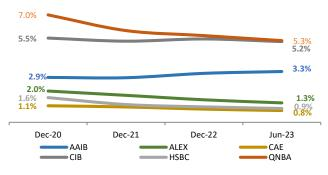
Deposit Market Share



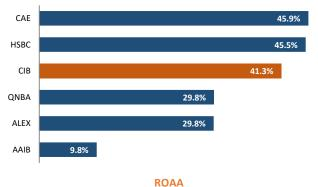


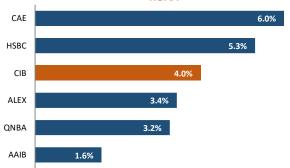


Loans Market Share

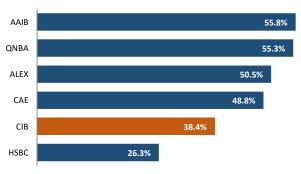








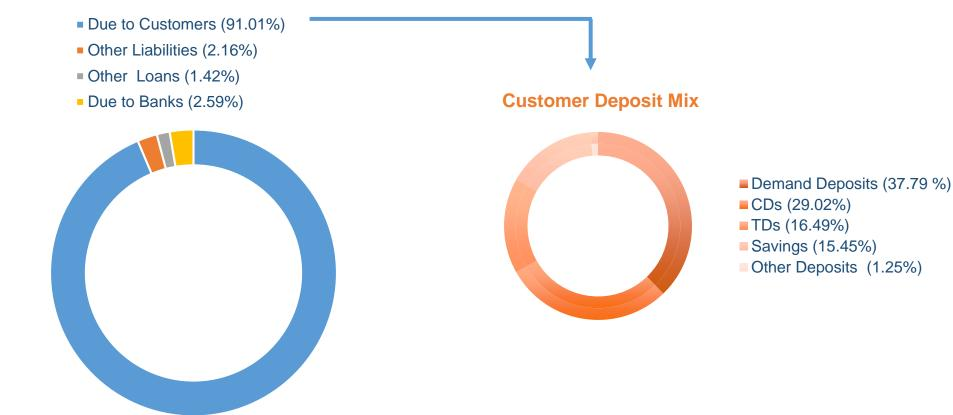






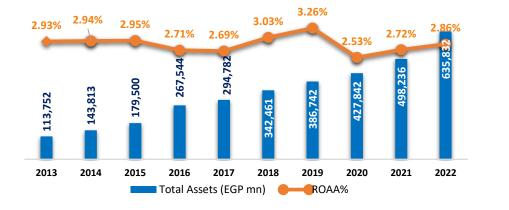
PERFORMANCE SNAPSHOPT: FUNDING OVERVIEW

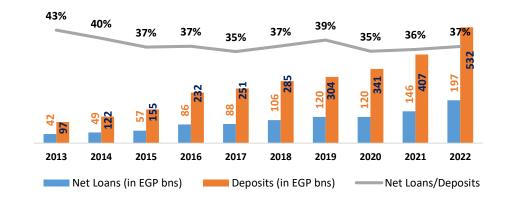
Funding Structure

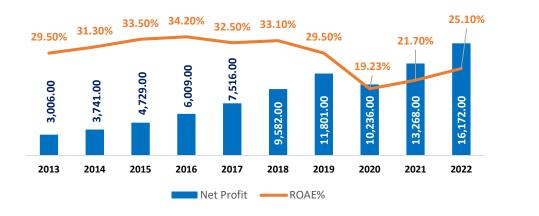




10 – YEAR PERFORMANCE SUMMARY







2013

152

5,490





Starting 2009, CIB used IFRS

Years

Headcount

Branches and Units

2014

160

5,697

2016

192

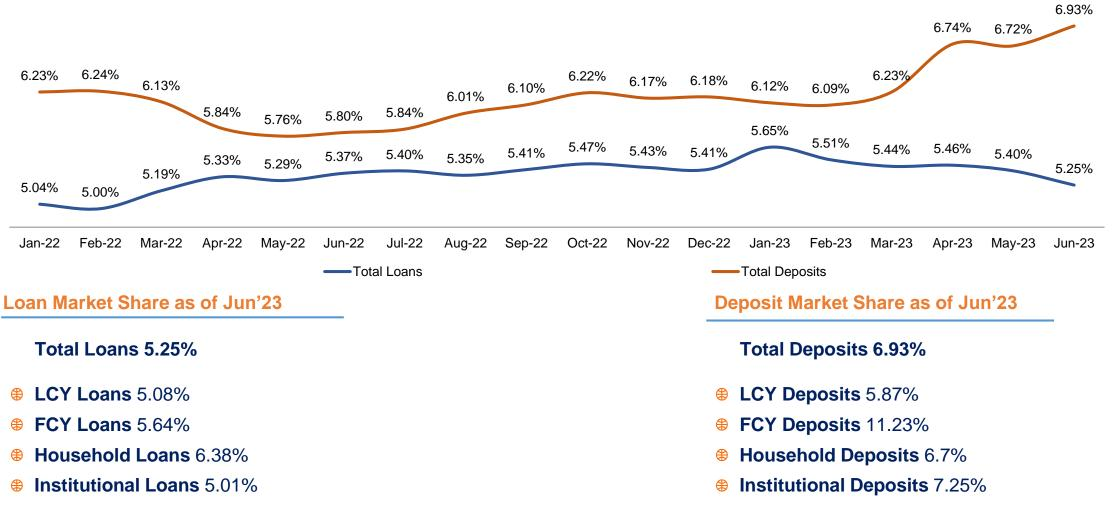
6,714

2015

187

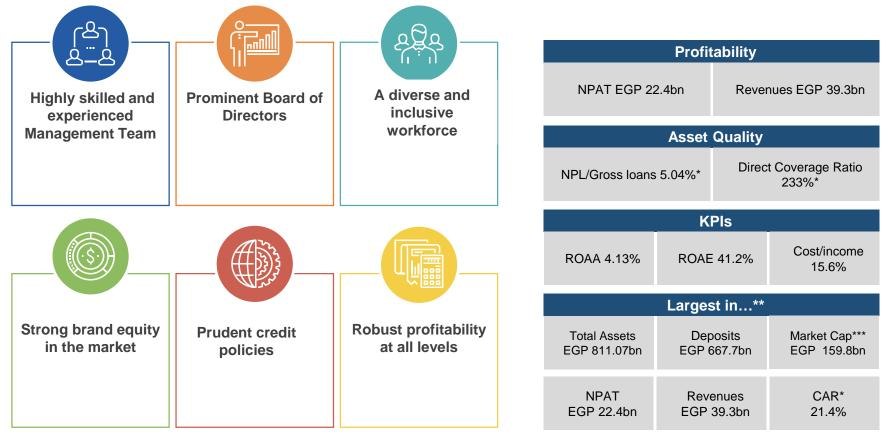
5,983















- For more information, please visit our website; <u>www.cibeg.com</u>
- To read about the projects that the CIB Foundation has helped support, and to know ways in which you can donate, please visit <u>www.cibfoundationegypt.org</u>

Investor Relations contacts:

Headquarters:

Nile Tower Building 21/23 Charles De Gaulle St., Giza P.O Box 2430 Cairo Egypt

CIB.InvestorRelations@cibeg.com

Customer Service Hotline:

19666

24/7 dedicated customer service short number





Thank You